Experts in lightability™

# TFLEX LINE











#### The complete solution for tunnel continuous lighting

TFLEX LINE has been developed in the continuity of the TFLEX tunnel solution, offering a continuous LED line designed to provide perfect visual guidance in the most complex tunnel zones with maximum efficiency.

With its slim-line design and linear-shaped light sources, TFLEX LINE is the perfect replacement for fluorescent tubes. Its improved photometric engines lead to unrivalled visual performance, creating perfect light uniformity everywhere in the tunnel while significantly reducing energy consumption.

This continuous LED line is available in various lengths with multiple photometric distributions, making it suitable for any kind of tunnel project.

Thanks to its remotely connected driver box, TFLEX LINE allows great flexibility in its control features.

TFLEX LINE is a complete solution, available with integrated connectors and deliverable with a set of preassembled cables in custom lengths to fit any tunnel length and geometry.





















#### Concept

TFLEX LINE is a linear optical unit consisting of an extruded anodised aluminium profile closed with die-casted end caps and a flat glass protector. A silicone gasket placed all around the glass and embedded in the end caps ensures an IP66 tightness level. Various levels of anti-corrosion treatment make TLFEX LINE a reliable lighting solution for a wide range of

The end caps can integrate straight or angle connectors, with a single or double circuit, allowing great flexibility for tunnel lighting configuration.

The TFLEX LINE is remotely connected to its driver box using preassembled custom-length cables. This solution offers various tunnel lighting control options while providing even more flexibility to suit any kind of tunnel project.

The TFLEX LINE photometric engines have been designed to enhance tunnel lighting and provide perfect visual guidance, ensuring high visibility in any tunnel zone. As every tunnel is unique, the TFLEX LINE optic range has been specifically developed to suit the most specific types of tunnel environment.

TFLEX LINE has been designed to be mounted on ceilings or side walls with quick-mount clips, reducing the number of fixation points, or fixed L-shaped brackets.

Developed in the continuity of the TFLEX range, TFLEX LINE provides a complete tunnel solution offering different length lighting units, cables, connectors, driver boxes and control features to enhance the tunnel experience.



the perfect replacement for fluorescent tubes.



TFLEX LINE can be mounted on ceilings and side walls with clip-type brackets or fixed Lshaped brackets

#### TYPES OF APPLICATION

• TUNNELS & UNDERPASSES

#### KFY ADVANTAGES

- High visual comfort through continuous line lighting
- Various lengths for continuous line installation
- Excellent uniformity and significant energy savings
- Two electrical circuits for enhanced dimming possibilities, optimised power factor and longer lifespan
- Designed for long-lasting performance



been designed to enhance tunnel lighting and provide perfect visual guidance.



TFLEX LINE is a complete tunnel lighting solution, providing different length optical units, driver boxes, custom-length cables and connectors, and broad control functionality.

#### TFLEX LINE | 60



TFLEX LINE | 120



TFLEX LINE | 200





ContiFlex is a linear photometric engine with high-power LEDs designed to meet the need for a perfect uninterrupted lighting effect.

This platform relies on Schréder expertise in providing highly efficient lighting distributions with various dedicated optics, quantities of LEDs and driving currents.



#### Advanced Tunnel System 4 (ATS 4)

The ATS 4 (Advanced Tunnel System 4) is a powerful tunnel lighting control system for precise remote dimming and switching of each individual connected luminaire, based on various tunnel parameter inputs (emergency exits, smoke extraction system, traffic cameras, etc.).

The ATS 4 permanently communicates with the Lumgates, an RS422 closed-loop device connected to the luminaire drivers, to control the light intensity and provide command/reporting features



#### Advanced Tunnel System 4 DALI (ATS 4 DALI)

The Advanced Tunnel System 4 DALI provides the essential functions of the ATS 4 over a DALI network protocol, enabling dimming of luminaire clusters to be controlled collectively.

The ATS 4 DALI is the ideal solution to implement a reliable and powerful tunnel lighting control system with streamlined features and optimised costs.



#### Lumgate V4

The Lumgate is a luminaire control unit that acts as an interface between the lighting management system and the tunnel luminaires or driver boxes. Connected to the luminaire drivers, it switches the drivers on/off, controls the light intensity and provides command/reporting features.

It is suitable for installation in driver boxes or directly in the luminaire. It communicates with the driver via 0-10V or DALI command. This brand new interface includes advanced Inrush Current Limitation Features and a 24 hour fail-safe repeat mode.



#### Tunnel Control System 4 (TCS 4)

The Tunnel Control System 4 (TCS 4) is a gateway ensuring the connection/control of the multiple ATS 4 controllers as well as the communication with the central management system of the tunnel infrastructure (SCADA) if applicable.



#### Sensors and cameras

The ATS 4 can be connected to various sensors and cameras to permanently adjust the lighting levels to indoor and outdoor conditions and avoid any visual adaptation problems.









Jointly developed by Schréder and Phoenix Contact, the Advanced Tunnel System 4 (ATS 4) has been designed to control every lighting point or clusters of luminaires to perfectly adapt the lighting level according to conditions in the tunnel, to monitor the power consumption and to report the burning hours or any failure to facilitate maintenance. The system includes a self-commissioning feature and enables scenarios to be adapted remotely at any moment.

# ADAPTIVE LIGHTING ACCORDING TO SPEED



The ATS 4 can be linked to a traffic monitoring system to obtain data regarding speed or density to adapt the lighting level according to safety standards. This option further reduces energy consumption and increases the lifetime of the installation while ensuring the best driving conditions for motorists.

#### PRECISE AND CONTINUOUS DIMMING



ATS 4 provides 25 different dimming levels to precisely adapt the lighting to the real needs. Without any overlighting, the energy consumption is limited to what is absolutely necessary to ensure safe and comfortable driving conditions.

# ADAPTIVE LIGHTING ACCORDING TO POLLUTION

Based on cleaning cycles, the ATS 4 can take into account the depreciation of the flux due to dirt accumulation to continuously provide the requested lighting level in the tunnel. No more, no less. This feature offers additional energy savings while providing safety and comfort for users.

#### **FLEXIBILITY**

Flexible redundancy offers security on multi-level applications, not only for the lighting.

#### PLUG AND PLAY COMMISSIONING

This control system is easy to install and configure. The tunnel lighting study can be directly imported into the ATS 4 control system. This unique feature, in combination with the auto-addressing of the Lumgates, leads to an extremely short commissioning time once the fixtures have been installed.

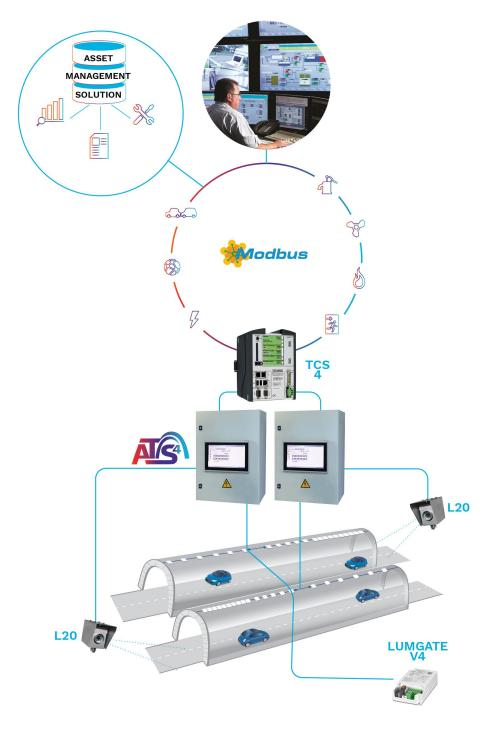
The ATS 4 benefits from a complete set of toolless smart cables and connectors, allowing installers to speed up cabling and save valuable time on-site

# INTERACTION WITH THIRD PARTY SYSTEMS

Every command or signal sent to or coming from a tunnel component (emergency exit, smoke extraction system, traffic management system...) can be used to trigger a responsive lighting scenario. All of the tunnel equipment can be controlled through the same bus command.

#### MAXIMISED SAFETY

The system enables the easy set-up of emergency and disaster management scenarios.





# TFLEX LINE | CHARACTERISTICS

GENERAL INFORMATION				
Circle Light label	Score between 60 and 90 - The product meets most of circular economy requirements			
CE mark	Yes			
ENEC certified	Yes			
ENEC+ certified	Yes			
UL certified	Yes			
ROHS compliant	Yes			
HOUSING AND FINISH				
Housing	Aluminium			
Optic	РММА			
Protector	Tempered glass			
Housing finish	Standard polyester powder coating (C2-C3 according to the ISO 9223-2012 standard) Optional "seaside" polyester powder coating (C4 according to the ISO 9223-2012 standard) Optional "seafront" polyester powder coating with anodisation (C5-CX according to the ISO 9223-2012 standard)			
Tightness level	IP66/IP69			
Impact resistance	IK 08			

Operating	-30°C up to +55°C / -22°F up to 131°F
temperature range	with wind effect
(Ta)	

<sup>·</sup> Depending on the luminaire configuration. For more details, please contact us.

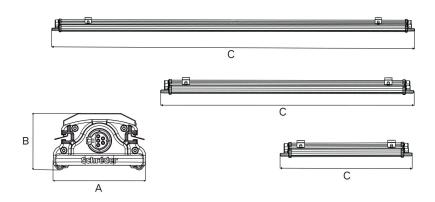
ELECTRICAL INFORMATION					
Electrical class	Class I EU, Class II EU				
Nominal voltage	120-277V - 50-60Hz 220-240V - 50-60Hz 347-480V - 50-60Hz				
Surge protection options (kV)	10 20				
Electromagnetic compatibility (EMC)	EN 55015 / EN 61000-3-2 / EN 61000-3-3 / EN 61547				
Control protocol(s)	1-10V, DALI				
Control options	Lumgate, Remote management				
Associated control system(s)	Advanced Tunnel System 4 (ATS 4) Advanced Tunnel System 4 DALI (ATS 4 DALI)				
· Electrical information given for the gear box  OPTICAL INFORMATION					
LED colour temperature	4000K (Neutral White NW 740)				
Colour rendering index (CRI)	>70 (Neutral White NW 740)				
LIFETIME OF THE LEDS @ TO 25°C					
All configurations	100,000h - L95				

 $<sup>\</sup>cdot$  Lifetime may be different according to the size/configurations. Please consult us.

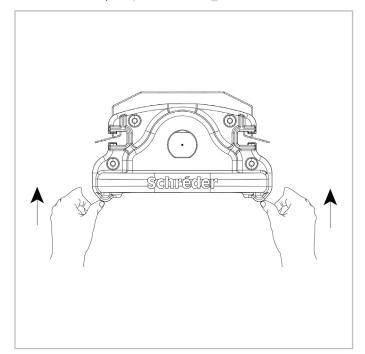


AxBxC (mm   inch)	TFLEX LINE 60: 130x77x611   5.1x3.0x24.1	
	TFLEX LINE 120: 130x77x1200   5.1x3.0x47.2	
	TFLEX LINE 200 : 130x77x2000   5.1x3.0x78.7	
Weight (kg   lbs)	TFLEX LINE 60: 3.4   7.5	
	TFLEX LINE 120: 5.9   13.0	
	TFLEX LINE 200 : 9.6   21.0	
Mounting possibilities	Surface mounting	
	Clips for surface/wall mounting	
	Wall-mounted	

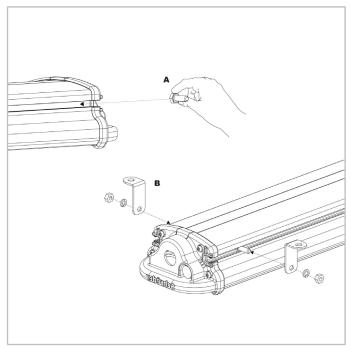
<sup>·</sup> For more information about mounting possibilities, please consult the installation sheet.



TFLEX LINE | Clip mounting



TFLEX LINE | L-shaped brackets





	Luminaire output flux (lm)		Power consumption (W)		Luminaire efficacy (lm/W)
	Neutral White NW 740				
Number of LEDs	Min	Max	Min	Max	Up to
8	700	2500	5	18	178
12	1100	3800	7	26	178
16	1500	5000	9	35	178

Tolerance on LED flux is  $\pm$  7% and on total luminaire power  $\pm$  5 %



	Luminaire output flux (lm) Neutral White NW 740		Power		Luminaire
				mption V)	efficacy (lm/W)
Number of LEDs	Min	Max	Min	Max	Up to
16	1500	5100	9	35	181
24	2300	7700	14	53	181
32	3100	10200	19	71	181

Tolerance on LED flux is  $\pm$  7% and on total luminaire power  $\pm$  5 %



	Luminaire output flux (lm) Neutral White NW 740		Power consumption (W)		Luminaire efficacy (lm/W)	
Number of LEDs	Min	Max	Min	Max	Up to	
16	1500	5200	9	35	183	
24	2300	7800	14	53	183	
32	3100	10400	19	71	183	
36	3500	11700	21	79	183	
48	4700	15600	28	106	183	
	of LEDs  16  24  32  36	Flux   Neutral N   Neutral N	flux (lm)       Neutral White NW 740       Number of LEDs     Min     Max       16     1500     5200       24     2300     7800       32     3100     10400       36     3500     11700	flux (Im)         Poor consult (Variation Number of LEDs           Number of LEDs         Min         Max         Min           16         1500         5200         9           24         2300         7800         14           32         3100         10400         19           36         3500         11700         21	flux (Im)         Power consumption (W)           Neutral White NW 740         Min         Max         Min         Max           16         1500         5200         9         35           24         2300         7800         14         53           32         3100         10400         19         71           36         3500         11700         21         79	

Tolerance on LED flux is  $\pm$  7% and on total luminaire power  $\pm$  5 %